

ALUMINUM ADVANTAGE

ve decided to build a Cannondale bicycle we had to a choice. We could conform to the industry standard se small diameter steel tubing to build conventional es.

e could set a new standard.

e look and you know the choice we made. A Cannondale on ordinary bicycle. Its distinctive appearance implies power and represents an evolution in bicycle design and construction.

Our TIG welded large diameter aluminum tubing gives Cannondale bicycles advantages no other bicycle can match: Pedaling energy is more efficiently transferred into driving the bicycle. The frame is stronger. The frame is lighter. The ride is more comfortable. And you have Cannondale's tradition of service riding behind you with the best guarantee in the industry.

THE EVIDENCE IS IN THE RIDE

But you don't have to take our word for it. Judge for yourself. Compare the ride of a Cannondale to that of any other bike on the market. Attack a hill. Break into a sprint. Pedal hard and fast. The bike bursts forward with no flex or frame sway, no wasted energy. Experience the uncanny way in which a Cannondale smooths out rough stretches of road.

THE FUTURE OF CYCLING

The high performance ride of Cannondale bicycles has converted a lot of cyclists to Cannondale aluminum. Apparently a lot of our competitors have also been convinced, because suddenly many manufacturers of steel bicycles are scrambling to add aluminum bikes to their lines. But while they are



Cannondale's large diameter aluminum tubing is as powerful as it looks. We use Cannondale aluminum to produce the most efficient production bicycles in the world.

still struggling to produce even their first aluminum bicycle models, our line of bicycles has grown to fourteen, every one a TIG welded large diameter aluminum bicycle.

We have always been committed to bringing you the very best in superior bicycle design. That's why we put Cannondale aluminum at your command in racing, touring, all-terrain, and town-and-country models in a wide range of sizes and prices to satisfy the needs of any cyclist.


Cannondale Aluminum. The Future of Cycling.

MADE IN AMERICA

Each Cannondale frame is hand welded at our factory in Bedford, Pennsylvania. We bring the frame up to its maximum strength with our three-step heat-treating process, which turns a Cannondale bicycle frame into an integrated unit, not a collection of tubes that are glued and screwed or brazed together like most other bicycles. The unified-structure of Cannondale bicycles assures you of a lifetime of quality and performance.

After heat-treating, frames are individually aligned on our specially developed alignment machine to guarantee that each bicycle will track perfectly. A rich coat of DuPont Imron polyurethane enamel is carefully applied and then protected with a clear Imron coating, giving Cannondale bicycle frames a long-lasting, lustrous finish.

Even serious cyclists enjoy bicycling for the fun of it. Olympic medalists Connie Carpenter and Davis Phinney ride their Cannondale racing bikes in the mountains of Colorado.



FASTER, MORE EFFICIENT

A bicycle frame's stiffness is the most important factor in its performance. A stiffer frame means more of your energy is being used to drive the bicycle, and less is being wasted flexing the frame. A stiff bicycle will help you sprint faster, climb hills more easily, and use less effort so you can ride farther and enjoy it more.


We create remarkably stiff bicycle frames that virtually eliminate wasteful frame flex by utilizing the greater stiffness inherent in Cannondale's larger diameter tubing. Cannondale bicycles are far stiffer than conventional steel and small diameter aluminum bicycles. The harder you ride, the more you will appreciate Cannondale aluminum.

STRONGER, LIGHTER

We have also increased the thickness of the tubing wall to give Cannondale bicycle frames superior strength. While strength does not actually affect the day to day performance of your bicycle, it is a comfort to know that no bicycle is built stronger than a Cannondale. And because Cannondale frames are aluminum, they actually weigh about a half pound less than most other frames.

MORE COMFORTABLE

Our large diameter aluminum tubing dampens road shock better than steel tubing. You don't have to put up with the bone-jarring punishment that goes hand-in-hand with a stiff steel bicycle. Cannondale bicycles soften bumps and hug the road, giving you a steady, comfortable ride even on rough surfaces.



Cannondale craftsmen engrave their initials in the dropout of each frame they weld.

PERFORMANCE GEOMETRY

All Cannondale bicycle frames are built with geometry chosen specifically for each bicycle's intended use. This function specific design is enhanced with proportional geometry to assure you of a correct fit.

All our small size frames feature a unique intersecting top and down tube construction, which allows us to build these frames with the same attention to proportional sizing and function specific design that we give our larger bicycles. With this design, shorter cyclists no longer have to compromise performance to get a bicycle that fits.


PATENTED DESIGN

All Cannondale bicycles feature our patented Optimum Oval™ seatstays (US# 4513985), which increase rear triangle stiffness for a more stable and efficient ride.

Our offset seat tube design (patent pending) allows us to shorten the chainstays on Cannondale racing bicycles, tightening the wheelbase and also creating a more rigid rear triangle. By effectively shortening the down tube, our offset seat tube also adds to the overall stiffness of the frame.

Action photography by Bruce M. Alexander. Studio photography by Karen Heerlein.

Our all-terrain bikes feature geometry chosen specifically to tackle rough terrain. Function specific design is standard on all Cannondale bicycles.



SATISFACTION GUARANTEED

We are sure that Cannondale bicycles are the finest bicycles in the world. That's why we confidently offer the best guarantee in the industry. Cannondale bicycles, like all Cannondale products, are covered with our 100% guarantee of satisfaction. If you are ever dissatisfied with your Cannondale bicycle, we will repair or replace it free of charge. We also offer an exclusive frame replacement policy. If you damage your Cannondale frame, we will send you a new one for just \$150 and the return of your damaged frame. (\$200 for Alumina Classic Frame replacement.)

CALL OUR TOLL-FREE HOTLINE: 1 800 BIKE USA

Communication with our customers has always been the most important component in Cannondale's customer service. Our toll-free phone number is your direct line to Cannondale. Give us a call to find the location of your local authorized Cannondale bicycle dealer, or if you have questions or comments about Cannondale bicycles or any Cannondale product. (In Connecticut or outside the continental USA, please call 1 (203) 838-4488.)

Prices, specifications and colors are subject to change without notice. If the proposed tariff bill (H.R. 2226) is passed there will be an increase in the cost of components and subsequently an increase in the retail prices of bicycles.

*1985 Cannondale Corporation, 9 Brookside Place, Georgetown, CT 06829

CANNONDALE FRAMESETS

All Cannondale models are available as framesets as well as complete bicycles. Cannondale framesets come with headset, fork, front derailleur, and color accessory package which includes saddle, cable housings, handlebar tape and brake hoods.

FRAME SPECIFICA	TIONS	Rac	ing*		il est
Size	48	50	53	54.5	56
Seat Tube Angle	77°	75.7°	74.4°	74°	73.7°
Head Tube Angle	72°	72.8°	73°	73°	73°
Top Tube Length	20.1	21.1	21.8	21.9	22
Chainstay Length	15.75	15.75	15.75	15.75	15.75
Fork Rake	1.75	1.625	1.5	1.5	1.5
Bottom Bracket Height	10.75	10.75	10.75	10.75	10.75
Wheelbase	38.8	38.9	38.9	38.9	38.9
Trail	2.5	2.5	2.5	2.5	2.5
Ground to Top of Top Tube	28.3	29.6	30.6	31.3	31.9

ALUMINA CLASSIC FRAMESETS

New this year from Cannondale is the *Alumina Classic* series of specially hand–finished framesets that have the elegant appearance of a custom built bicycle. Look for the *Alumina Classic* Frame on the SR1000, SR900, SR800, and ST800 model bicycles. These bicycles and framesets will only be available in limited quantities in 1986.

THE FINEST COMPONENTS

We're proud of Cannondale bicycle frames, so we won't put just any components on them. We select each component package carefully to complement the bicycle's intended use, always maintaining our high standards of function, durability, style and value.

			Touri	ing				All-Terrain To				Town	wn and Country			
58	60	63	19	21	23	25	27	16	18†	20†	22†		16	18	20	22
73.1	73°	73°	76.7°	73.5°	73.5°	73.5°	73.5°	73.5°	73.5°	73.5°	73.5°		73.5°	73.5°	73.5°	73.5°
73°	73°	73.5°	72°	72°	72°	72°	72°	68°	69 .5°	69.5°	69.5°		71°	71°	71°	71°
22.1	22.3	23.1	20.3	21.75	22.25	23.25	24.25	21.5	22.5	23.25	24.25		20	21.5	22.25	23.25
15.7	5 15.75	15.75	18	18	18	18	18	17.5	18.5	18.5	18.5		18.5	18.5	18.5	18.5
1.5	1.5	1.38	2.125	2.125	2.125	2.125	2.125	1.75	1.75	1.75	1.75		2	2	2	2
10.7	5 10.75	10.75	10.2	10.3	10.44	10.52	10.63	12.75	13	13	13		10.63	10.63	10.63	10.63
38.8	39	39.5	41.1	41.3	41.6	42.7	44	42.8	43.2	44.1	45.2		40.9	41.9	42.8	43.9
2.5	2.5	2.5	2.15	2.15	2.15	2.15	2.15	3	3	3	3		2.36	2.36	2.36	2.36
32.6	33.2	34.5	28.5	30.5	32.5	34.5	36.5	27.1‡	29.2‡	31.1‡	32.9‡		27.3	28.7	30.7	32.7

^{*}Size of racing bicycles measured in cm.


[†] For dual 26 inch wheels. Specifications will be identical for the SM700 with the 24" rear wheel, but subtract an inch from the chainstays and wheelbase.

[‡] Effective height. Actual height would be lower due to sloping top tube.

All Cannondale bicycles are equipped to meet CPSC regulations. Ride smart, always wear a helmet.

RACING-SR1000

For cyclists with a passion for winning. All components work together to produce a harmony of efficiency and speed. The New Dura Ace groupo offers state of the art bicycle component technology, and enhances the already superior performance of the *Alumina Classic* Racing Frame to produce today's ultimate racing machine.



Davis Phinney, bronze medal winner at the '84 Olympic Games, attacks a hill on his Cannondale racing bike.

COMPONENT SPECIFICATIONS:

DIMO Mavia CD4 700s hard anadized tubular
RIMS Mavic GP4, 700c, hard anodized, tubular
HUBS New Dura Ace, 36 hole, sm. fl.
SPOKES15 gauge, stainless steel
TIRES Wolber Neo Pro
FRONT DERAILLEUR New Dura Ace, braze-on type
REAR DERAILLEUR New Dura Ace
SHIFTERS New Dura Ace, down tube
CRANKSET New Dura Ace, 42/52
PEDALS New Dura Ace, toe clips and straps
FREEWHEEL Shimano, 13/14/15/17/19/21
BRAKES New Dura Ace
HANDLEBAR TTT Gimondi, criterium bend
STEM TTT
HEADSET Dura Ace
SEATPOST Dura Ace
SADDLETurbo, white leather
FORK Tange, chrome-moly
COLORS Ice Blue
SIZES (cm) 48, 50, 53, 54.5, 56, 58, 60, 63
WEIGHT (lbs) 20.25
FRAMESET RETAIL \$499.95
BICYCLE RETAIL \$1299.95

FITTINGS: Cable guides, down tube shifter bosses, front derailleur bracket, chain hanger, two sets of bottle bosses, and a pump peg on appropriate sizes.



A bicycle steeped in winning tradition. The Campagnolo Nuovo/Super Record groupo, Mavic GP4 tubular rims, and TTT bars and stem give the *Alumina Classic* Racing Frameset European style and performance proven in the world's most prestigious bicycle races.



Cannondale racing team captain, Kit Flagg, on his SR900 at the Salem Witches Cup criterium.

COMPONENT SPECIFICATIONS:

RIMS Mavic GP4, 700c, hard-anodized, tubular	
HUBS Campagnolo Nuovo Record,	
36 hole, sm. fl.	
SPOKES15 gauge, stainless steel	
TIRES Wolber Neo Pro	
FRONT DERAILLEUR Campagnolo Nuovo Record,	
braze-on type	
REAR DERAILLEUR Campagnolo Nuovo Record	
SHIFTERS Campagnolo Nuovo Record, down tube	
CRANKSET Campagnolo Super Record, 42/52	
PEDALS Campagnolo SL, toe clips and straps	
FREEWHEELSunTour New Winner,	
13/15/17/19/21/24	
BRAKES Campagnolo Nuovo Record, recessed	
allen bolt	
HANDLEBARTTT Tour de France	
STEMTIT	
HEADSET Campagnolo Nuovo Record	
SEATPOST Campagnolo Super Record	
SADDLE Cinelli Volare SLX	
FORK Tange, chrome-moly	
COLORS Red	
SIZES (cm) 48, 50, 53, 54.5, 56, 58, 60, 63	
WEIGHT (lbs) 21.75	
FRAMESET RETAIL \$450	
BICYCLE RETAIL \$1099.95	

FITTINGS: Cable guides, down tube shifter bosses, front derailleur bracket, chain hanger, two sets of bottle bosses, and a pump peg on appropriate sizes.



We've slelected color matched SunTour Superbe Pro components that offer a stylish contrast to the *Alumina Classic* Racing Frameset. You get a choice of the vivid coral frame with gray accented components, or the sinister black on black. This special edition SR800 delivers a striking graphic statement in a high performance racing machine.



Cannondale bikes are ridden by many of the swiftest bicycle messengers in the country.

COMPONENT SPECIFICATIONS:


RIMS Mavic GP4, 700c, hard anodized, tubular	
HUBS SunTour Superbe Pro, 36 hole, sm. fl.	
SPOKES15 gauge, stainless steel	
TIRES Wolber Neo Pro	
FRONT DERAILLEUR SunTour Superbe Pro, braze-on type	
REAR DERAILLEUR SunTour Superbe Pro	
SHIFTERS SunTour Superbe Pro, down tube	
CRANKSET SunTour Superbe Pro, 42/52	
PEDALS SunTour Superbe Pro, toe clips & straps	
FREEWHEELSunTour New Winner,	
13/15/17/19/21/24	
BRAKES Dia Compe RGC400 w/AGC 250	
aero-levers	
HANDLEBAR Nitto Mod. 410	
STEM Nitto Technomic	
HEADSET SunTour Superbe Pro, alloy	
SEATPOST SunTour Superbe Pro	
SADDLE Cinelli Volare SLX	
FORK Tange, Chrome-moly	
COLORS Ebony, Coral	
SIZES (cm)	
WEIGHT (lbs) 21	
FRAMESET RETAIL \$450	
BICYCLE RETAIL \$899.95	

FITTINGS: Cable guides, down tube shifter bosses, front derailleur bracket, chain hanger, two sets of bottle bosses, and a pump peg on appropriate sizes.



RACING—SR600/700

The SR600 is a high performance, high value racing bicycle, equipped with SunTour's new Sprint derailleurs and pedals, a Superbe Pro crankset, TTT bars and stem, Dia Compe's top brake set, and Ambrosio Elite 700c clincher wheels. For those who prefer tubular wheels, the SR700 is the same fine bicycle, but with a Mavic GP4 rim/Wolber Neo Pro sewup tire option for just \$699.95.



The best way to judge the performance of a Cannon-dale bicycle is to take it for a test ride.

COMPONENT SPECIFICATIONS:


RIMS Ambrosio Elite 700c, alloy
or Mavic GP4, hard anodized HUBS
SPOKES15 gauge, stainless steel
TIRES National Panaracer Tri-Sport Kevlar or Wolber Neo Pro
FRONT DERAILLEUR SunTour Sprint, braze-on type
REAR DERAILLEUR SunTour Sprint
SHIFTERSSunTour Sprint, down tube
CRANKSET SunTour Superbe Pro, 42/52
PEDALS SunTour Sprint, toe clips and straps
FREEWHEEL SunTour New Winner, 13/15/17/19/21/24
BRAKES Dia Compe RGC400 w/AGC 250
aero-levers
HANDLEBARTTT Tour de France, alloy
STEMTIT
HEADSET Omas Grand Prix, alloy
SEATPOST Sugino SPH
SADDLEVetta racing, leather
FORKTange, chrome-moly COLORSea Sprite Green
SIZES (cm) 48, 50, 53, 54.5, 56, 58, 60, 63
WEIGHT (lbs)
FRAMESET RETAIL \$280
BICYCLE RETAIL \$650/\$699.95
DIO 10EE 11E1711E111111 400074000.00

FITTINGS: Cable guides, down tube shifter bosses, front derailleur bracket, chain hanger, two sets of bottle bosses, and pump peg on appropriate sizes.



Sleek styling and functional design have made Shimano 600 components a favorite of triathletes and road racers around the world. We've selected this groupo as the perfect complement to our SR500 frameset for serious racing cyclists who ride hard and expect top performance from their racing bicycles.

An early morning training ride on a Cannondale along a quiet New England country road.



COMPONENT SPECIFICATIONS:

RIMS	Rigida 1320, 700c, alloy
	Shimano 600, 36 hole, sm. fl., sealed
	15 gauge, stainless steel
TIRES	National Panaracer, 700c, presta
	Shimano 600, braze-on type
REAR DERAILLEUR	Shimano 600
SHIFTERS	Shimano 600, down tube
CRANKSET	Shimano 600, 42/52
PEDALS	Miche 1203, toe clips and straps
FREEWHEEL	Shimano 600, 13/15/17/19/21/24
BRAKES	Shimano 600, recessed allen bolt
HANDLEBAR	Belleri, alloy, Cannondale engraved
STEM	
HEADSET	Shimano 600, alloy, sealed mech.
SEATPOST	SR Laprade
SADDLE	
FORK	Tange Mangaloy
COLOR	Rose
SIZES (cm)	48, 50, 53, 54.5, 56, 58, 60, 63
WEIGHT (lbs)	21.25
FRAMESET RETAIL	\$260
BICYCLE RETAIL	\$550

FITTINGS: Cable guides, down tube shifter bosses, front derailleur bracket, chain hanger, two sets of bottle bosses, and pump peg on appropriate sizes.



A high performance bicycle designed for serious competition as well as more casual sport riding. We've outfitted this outstanding racing frame with fine quality components, which include SunTour's Cyclone derailleurs, Gran Compe 400 brakes with aero-dynamic levers, and Italian made hubs from Miche.



1984 Olympic Gold medalist Connie Carpenter.

COMPONENT SPECIFICATIONS:

RIMS Rigida 1320, 700c, alloy HUBS Miche, sm. fl.	
SPOKES	
HANDLEBAR Belleri, alloy, Cannondale engraved STEM Nitto Young HEADSET Tange Levin SEATPOST Sugino SPKL SADDLE Selle Italia Mundialita FORK Tange Mangaloy COLORS Navy, White SIZES (cm) 48, 50, 53, 54.5, 56, 58, 60, 63 WEIGHT (lbs) 22.5 FRAMESET RETAIL \$235 BICYCLE RETAIL \$450	t

FITTINGS: Cable guides, down tube shifter bosses, front derailleur bracket, chain hanger, two sets of bottle bosses, and pump peg on appropriate sizes.

SR400 cannondale

TOURING-ST800

The Super Touring bicycle designed and built exclusively for long distance journeyers. We've combined the efficiency and comfort of our *Alumina Classic* Frameset with every important touring feature: Dia Compe cantilever brakes with quick release; half-step, granny gearing; Maillard Helicomatic hubs for fast freewheel removal; Kevlar belted touring tires; three bottle cages; front and rear Cannondale racks; and Esge fenders.



There is no better way to take in the wonderful sights and sounds of the countryside than touring by bicycle.

COMPONENT SPECIFICATIONS:

RIMS	. Super Champion #58, 27", alloy
HUBS	. Maillard Helicomatic, sealed,
	36 hole, sm. fl.
SPOKES	. 14 gauge, stainless steel
TIRES	. National Tourguard Kevlar, 27" X 11/4",
	presta
FRONT DERAILLEUR	
REAR DERAILLEUR	. SunTour Superbe GT
	. SunTour S <mark>uperbe, down tub</mark> e
CRANKSET	. Sugino TAT, 28/44/48
PEDALS	. SunTour Superbe Pro Road, sealed,
	toe clips and straps
FREEWHEEL	. Maillard Helicomatic, 13/16/20/24/30
BRAKES	. Dia Compe 982 cantilever
	w/RGC200 levers
	. Nitto, randoneur, alloy, Cinelli cork tape
STEM	. Nitto Techomic
	. Stronglight Delta, sealed, alloy
	. SunTour Superbe Road
SADDLE	. Ideal 92, leather w/copper rivets
	. Tange, chrome-moly, low rider bosses
COLOR	
SIZES (in)	
WEIGHT (lbs)	
FRAMESET RETAIL	
BICYCLE RETAIL	. \$799.95

FITTINGS: Three sets of bottle bosses, down tube shifter bosses, low rider bosses, chain hanger, rack mounts, cable guides, and pump pegs on appropriate sizes.



TOURING-ST500

Half-step granny gearing provides true touring performance for climbing mountain passes or crossing long stretches of open prairie. The stylish Shimano 600 components add sporty function to the ST500 for around-town recreational riding and commuting.

The joy of travelling under your own power is one of the greatest rewards of bicycle touring.



COMPONENT SPECIFICATIONS:

RIMS Rigida 1320, 27", alloy	
HUBS Shimano 600, sealed mechanic	sm
36 hole, small flange	
SPOKES14 gauge, stainless steel	
TIRES Skinwall, 27" X 11/8", presta	
FRONT DERAILLEUR Shimano 600	
REAR DERAILLEUR Shimano 600 GT	
SHIFTERS Shimano 600, down tube	
CRANKSET Shimano 600, 28/44/48	
PEDALS Miche 1203, toe clips and stra	ps
FREEWHEEL Shimano, 13/15/18/21/25/30	
BRAKES Shimano 600, standard reach	
HANDLEBAR Belleri, alloy, Cannondale engr	aved
STEM Nitto Young	
HEADSET Shimano 600, alloy, sealed me	ch.
SEATPOST SR Laprade	
SADDLE Vetta, anatomic leather	
FORK Tange Mangaloy, low rider bra	ze-ons
COLOR Navy	
SIZES (in)	
WEIGHT (lbs) 22	
FRAMESET RETAIL \$260	
BICYCLE RETAIL \$550	

FITTINGS: Three sets of bottle bosses, down tube shifter bosses, low rider bosses, chain hanger, rack mounts, cable guides, and pump peg on appropriate sizes.



SPORT TOURING—ST400

The bicycle for cyclists looking for versatility as well as performance. Commute to work or school, take a leisurely recreational ride or a weekend tour, even compete in the local triathlon on this twelve-speed bicycle. The ST400 is equipped with SunTour LePree derailleurs, Rigida alloy rims, Sansin sealed mechanism hubs and stainless steel spokes.



The ST400 offers versatility and performance for cyclists who enjoy more casual riding.

COMPONENT SPECIFICATIONS:

RIMS Rigida 1320, 27", alloy
HUBS Sansin RE60, sealed mech., 36 hole
SPOKES 14 gauge, stainless steel
TIRES Skinwall, 27" X 11/8", presta
FRONT DERAILLEUR SunTour LePree
REAR DERAILLEUR SunTour LePree
SHIFTERS SunTour LePree, down tube
CRANKSET Sugino DNJVP, 42/52
PEDALS MKS AR1, toe clips and straps
FREEWHEEL SunTour Perfect, 14/16/19/23/26/30
BRAKES Dia Compe GX500N w/157 levers
HANDLEBAR Belleri, alloy, Cannondale engraved
STEM Nitto Young
HEADSET Tange Levin
SEATPOST Sugino SPKL
SADDLE Vetta, anatomic
FORK Tange Mangaloy
COLORS Light Blue, Red
SIZES (in)
WEIGHT (lbs) 25
FRAMESET RETAIL \$235
BICYCLE RETAIL \$450

FITTINGS: Three sets of bottle bosses, down tube shifter bosses, low rider bosses, chain hanger, rack mounts, cable guides, and pump peg on appropriate sizes.



ALL-TERRAIN—SM600/700

The SM600 and SM700 are built to go places no other bikes can, with SunTour's XC off-road component groupo, and a rugged Cannondale aluminum frame. The SM600 features dual 26 inch wheels and cruiser-type geometry for wooded trails and city streets alike. Cannondale's exclusive 24 inch rear wheel gives the SM700 a shorter wheelbase and greater traction that make it the premiere production off-road bicycle.

A downhill run through a Colorado mountain meadow after a long day of off-road biking.



COMPONENT SPECIFICATIONS:

RIMS Araya 7X, alloy, black anodized
HUBS SunTour XC, sealed, 36 hole, bolt axle
SPOKES14 gauge, stainless steel
TIRES National, full knobby, skinwall, 26" X 11/8"
FRONT DERAILLEUR SunTour XC
REAR DERAILLEUR SunTour XC
SHIFTERS SunTour XC, thumbshifters
CRANKSET Sugino TLP, 28/36/44
PEDALS SunTour XC II, "bear trap"
FREEWHEEL SunTour New Winner, 13/16/21/26/30
BRAKES SunTour XC w/Dia Compe 282 levers
HANDLEBAR Nitto, upright, alloy
STEM SunTour XC
HEADSET Stronglight Delta sealed alloy
w/SunTour XC headbinder
SEATPOST SunTour XC, extra long
SADDLE Vetta, anatomic leather
FORK Tange, chrome-moly
COLORS Yellow, Green
SIZES (in)
WEIGHT (lbs) 28
FRAMESET RETAIL \$299.95
BICYCLE RETAIL \$699.95

FITTINGS: Two sets of bottle bosses, cable guides, rack mounts, and pump peg on appropriate sizes.



ALL-TERRAIN—SM500

A bike that's equally at home in the woods or on urban streets. The SM500 features a sloping top tube that provides extra clearance between you and the bike for serious off-road riding. SunTour's rugged new XC Sport component system delivers superior performance on road or off.



Splashing through a Rocky Mountain stream on a Cannondale Mountain Bike.

Photo courtesy of Pedal Pushers Bike Shop, Boulder, CO.

COMPONENT SPECIFICATIONS:

Araya 7X, alloy, dual 26" wheels HUBS	
HANDLEBARNitto, upright, alloy STEMKusuki MTRK-3	
HEADSET Tange Falcon, sealed	
SEATPOST Strong PM30 extra long SADDLE Brooks Europa	
FORK Tange	
COLORS	
WEIGHT (lbs) 29	
FRAMESET RETAIL \$260 BICYCLE RETAIL \$550	


FITTINGS: Two sets of bottle bosses, cable guides, rack mounts, and pump peg on appropriate sizes.



TOWN AND COUNTRY—SC400

Designed for city bicycling with gentle geometry for a soft, forgiving ride. The long wheelbase of the SC400 provides for especially stable and comfortable cycling. Moderate width tires cushion the bike and rider against city street bumps and the stones along your favorite dirt road. Upright handlebars and a soft saddle round out this truly functional bicycle, built for civilized (and fun) cycling.

The Town and Country bicycle brings back the joy of cycling you used to know as a kid.



COMPONENT SPECIFICATIONS:

RIMS Sun Metal, ultralight alloy, 26"
HUBS Suzue, sealed, quick release front
SPOKES 14 gauge, stainless steel
TIRES National, 26" X 1.5", skinwall
FRONT DERAILLEUR SunTour LePree
REAR DERAILLEUR SunTour ARGT
SHIFTERSSunTour thumbshifters
CRANKSET Sugino DGT, 40/50
PEDALS SR w/integral reflectors
FREEWHEEL SunTour, 14/17/21/26/32
BRAKES Dia Compe 980 cantilever
w/280 motorcycle style levers
HANDLEBAR Kusuki, upright, alloy
STEM Kusuki MTRK-3
HEADSET Tange Mangaloy
SEATPOST SR LaPrade
SADDLE Brooks Europa
FORK Tange Mangalloy
COLORLight Blue
SIZES (in)
WEIGHT (lbs) 26.5
FRAMESET RETAIL \$235
BICYCLE RETAIL \$399.95

FITTINGS: Two sets of bottle bosses, cable guides, rack mounts, and pump peg on appropriate sizes.



